
#### New York State Histotechnological Society



# On Stage

Volume 34, Issue 2 Spring 2014

#### Histology Basics – Or Is It? By: Amy Farnan

As we go through our work day, day in and day out things get very repetitive. Gross the specimens, process the tissue, embed, cut, stain, and cover slip.....until something happens to disrupt the work flow. Darn it! Thick and thin sections, you can't get a decent ribbon, the stain looks washed out and the pathologist is complaining. We have all experienced this and it can really throw a monkey wrench in your day. Now your brain has to get out of its repetitive mode and start to troubleshoot. For many this is a piece of cake but sometimes it can be very baffling and a nuisance depending on the issue. Here are some troubleshooting hints that can help in the process of elimination.

#### Microtomy:

Thick and Thin Sections - Loose knife holder -----check locking mechanism

Knife angle incorrect----- increase gradually

Specimen to large

Specimen to hard------ soak
Specimen orientation is incorrect ----re-embed

Sectioning to fast

Incorrect pressure on the blade ----- Adjust knife holder

Dirty knife holder ----- make sure back and front of clamping

device is clean.

Chatter - Tissue is over processed-----soak, or dip quickly in warm water

Dull knife

Incorrect angle-----lower angle gradually

Venetian Blinds - Specimen to large or to hard -----soak or trim down if possible

Knife holder loose Microtome malfunction

Unable to attain ribbon - Dull Knife

Coating on blade ---- clean with alcohol wipes

Paraffin to hard

Curled Ribbon -----cut thinner sections/ or dull down knife

Crooked Ribbon - Block not parallel to blade ----realign chuck with block to knife

Knife placed in holder uneven

Compression - Dull knife

Block to warm

Cutting to fast----1 cycle/ second

Dirty paraffin Incorrect angle



On Stage is published quarterly by the New York State Histotechnological Society for its membership. Contributions, suggestions and advertisements are welcome. Please visit the NYSHS website for submission information and guidance. Permission to reprint is granted as long as source and author are acknowledged and a copy of the reprint is sent to the editors. Articles without bylines are written by the editors. Please submit manuscripts to the editor-in—chief.

#### **Deadlines for Submission are:**

September 1 - Fall December 1 - Winter March 1 - Spring June 1 - Summer

Membership in the New York State Histotechnological Society, includes a subscription to *On Stage*. The annual membership fee is \$20.00. Please direct membership inquiries to:

Sarah Mack@urmc.rochester.edu

## <u>On Stage</u> <u>Editorial Staff</u>

Editor-in-chief: Diana Scott

#### **Editorial Board:**

Kate Caleri, Roswell Park Cancer Institute
Pam Colony, SUNY Cobleskill
Leanne Strope

#### **Advertising coordinator:**

David Marrocco

nyshsadcoordinator@yahoo.com

Page Layout:

Linda Chen, NYP

#### Inside this issue:

Histology Basics – Or Is It?	1
President's Winter Letter	<u>3</u>
Histology Basics – Or Is It? Continued from page 1	<u>5</u>
Few word from Editor	<u>6</u>
2014 Elections	9
Keep This in your Site	<u>11</u>





#### Spring Letter

Wow, what a winter we experienced....it's time for old man winter to move a side and for spring to come in!! and the best way I can think of celebrating the arrival of spring is to come to NYSHS Annual meeting in beautiful Canandaigua. Earn CEU's while staying at the wonderful "Inn by the Lake" on the northern shore of Canandaigua Lake. With great views and plenty of local vineyards nearby, this year's symposium is sure to shake off the winter chill. Make it a family trip and a perfect long weekend.

We have a great list of speakers and plenty of scholarships so be sure to read thru this issue to learn all about the meeting. Some of you may have noticed that our website is currently down (and out as off 3/15!).....rest assured, we have been working hard to restore the site but I believe it requires a brief explanation. In 2004, Labvision provided free website hosting for state societies. In 2010, NYSHS moved to its own host. Unfortunately, the domain name (nyhsito.org) license did not move along with us! That's right; you guessed it....the license on our domain name expired on the 15 of March. Now that in of itself is not usually a problem but the fact that the domain name is still owned by Labvision is....as most of you know, Labvision was purchased by Thermo and here in lies the problem. No one is really sure how to remedy the problem: Labvision (license holder) has to directly contact the original domain name grantor in order to authorize a domain transfer to our current website host provider so that we can repurchase the domain name for ourselves...! Confused....? So were we but we are not alone. In fact, several state societies are facing similar problems/issues. Needless to say, everyone is working hard on a solution and we hope to the have problem resolved as soon as possible.

In the meantime, we will be using the yahoo message board for communication so be sure that you subscribed. If you need help subscribing, just visit the yahoo group's page and search for "Histology". You'll find us listed as "NYSHS1972" (our birth year!). Just follow the instructions on how to subscribe and you'll be all set.

As always, if you have any questions, concerns or comments, feel free to reach out to any of our officers or board members (listed in this issue).

Hope to see you all by the lake!!!!

Luis





Since 1969

# Chemicals • Stains • Reagents

# Over 140... Special Stain Kits & Microwave Kits

Ready to use and sent with a procedure. Solutions may be purchased separately

Made fresh to order, with the longest expiration date po	ssible.
--	---------

Material Safety Data Sheets availe	able on website.
------------------------------------	------------------

	All	product	labels	conform	to	OSHA	specifications.
--	-----	---------	--------	---------	----	------	-----------------

	BSC certified	l stains	& USP	or ACS	grade c	hemicals
--	---------------	----------	-------	--------	---------	----------

In general, an 8 oz. kit will stain approximately 1	00 slides.
A 16 oz. kit will stain approximately 200 slides.	

70 Cleveland Avenue • Bay Shore, NY 11706

Phone: 800-645-5825 | Fax: 631-254-0618 | Email: CustServ@PolyRnD.com









#### Histology Basics – Or Is It? By: Amy Farnan

#### **H&E** Staining:

Uneven staining of multiple sections on same slide	over soaking block in between sections
Eosin leaching out	slide not dehydrated enough Xylene substitute contains water (adsorbs Humidity in the air very quickly)
Muddy nuclear stain	Too much heat during processing Temperature of slide dryer too high Specimen not dehydrated and cleared properly before paraffin infiltration
Pale nuclear stain	Over oxidized hematoxylin Over differentiation Did not leave in hematoxylin long enough
White areas of unstained tissue	Tissue not deparaffinized completely
Circular areas of unstained tissue	Bubble trapped under tissue from water bath
Pale cytoplasm staining	Incorrect PH of eosin Over dehydration Section too thin
these tips, consult histology textbook, contact colleag	ommon histology concerns. If you find you have a problem not solved by one ogues in other labs, or search the internet. A popular site to find suggestions and ://www.histosearch.com/histonet.html where you can pick some of the most ex-



#### Few Words from Editor Diana Scott

#### Good day to you all,


As we anticipate the arrival of spring after a very long cold, snowy winter the busy bees have been buzzing around with preparation for the NYSHS symposium in Canandaigua, NY. The program lay out is 1.5 day symposium with total of 9 NSH CEU approved 1 hour lectures. Take a look at the program within the newsletter. I am sure there is a topic of interest for everyone. We have scholarships and awards available, vendors, and relaxing networking opportunity with colleagues. Don't forget it is election time and if you feel you or someone you know could be interested in running for a seat, check out the call for nominations.

You will see, I have also included a word search; I will try and keep this going as long as the membership is interested. I need your help and suggestions for keeping the newsletter going. I could use some articles, tips of the trade or information you can use segments or a summary of a meeting, work shop or lecture you may have attended.

Help me keep this newsletter viable and informative. The newsletter is published quarterly and that takes articles. Your input would be appreciated.

In closing, take a look at the program, make plans to attend, and support the State Society's effort to provide you with cost effective educational opportunities. Our program is designed to keep you actively informed in the discovery, implementation and vision of new, current and past technology.

So! What do you say, are you interested and excited? Spring is in the air and hopefully at the Canandaigua Inn on the lake, on May 2 and 3<sup>rd</sup>, 2014.





#### Get up to 9 contact hours at the NYSHS meeting in 1.5 days.

Continuing education credits for participation in the 2014 NYSHS Canandaigua Symposium will follow the same format as last year. The attendee must register for the meeting and sign- in at the registration desk on the registration log.

Attendance will be documented for each lecture and participants are asked to return a completed evaluation form.

Each attendee seeking NSH CEU credit will be responsible to visit the NSH Contact portal and enter their appropriate information.

Once you have entered the information you will be able to print out your certificate. **Specific information will be enclosed in your registration folder.** 

Hope to see you're there! Diana

- Use one registration form per person. Forms may be duplicated. Name Tags are required for entry into all functions.
- Guests of attendees must register using a separate form. Guests are **not** permitted to attend educational sessions but are eligible to attend all other functions.
- NSH Contact hours for CEU's will be given for all educational sessions.

**NYSHS BOD Meeting:** Thursday May 1 6:30 PM

**Registration Hours:** 

Friday May 2nd 11:00 AM-1:30 PM Saturday May 3rd 7:00 AM-11:30AM

**Vendor Exhibit Hours:** 

Friday May 2nd 1:00 PM-7:00 PM Saturday May 3rd 7:00 AM-1:00 PM

For a complete Educational Program including workshop abstracts, and registration please visit the New York State Histotechnology website at:

http://www.nyhisto.com

Its not too late to register!!



## Meeting at a Glance

Registration Opens Friday May 2, 2014 Lunch on your own	11:30 AM
A. "Biosafety for Histopathology: What's Review and What's New?"	1:00-2:00 PM
Judy Laduc BS RBP (ABSA)	1.0 CEU
B. "Multi-Antigen Immuno-staining"	2:00-3PM
John Comensky BS HT(ASCP) QIHC	1.0 CEU
Coffee Break	3:00-3:30PM
C. "Histotechnology: Making Slides That Matter"	3:30-4:30 PM
Vernon Pilon MD	1.0 CEU Keynote
Vendor Exhibit Hall Open	1:00-5:30PM
General Membership Meeting	4:30-5:00PM
Vendor Hall Wine & Cheese Reception Only light fare will be served	5:30-7:00 PM
Registration Opens– Saturday May 3, 2014	7:00 AM
Continental Breakfast Served	
Vendor Exhibit Hall Open	7:00-3:00 PM
D. "The New Face of Quality and Compliance in the Laboratory"	8:00-9:00 AM
Julietta Fiscella MD	1.0 CEU
Fran Gersonia, Director Quality & Compliance URMC Labs	
Maimoona Ramaswamy, Quality Systems Manager URMC Labs	
Coffee Break	9:00-9:30 AM
E. "Whole Slide Imaging and image analysis: Uses and limitations in academic anatomic pathology"  Brendan Boyce MD	9:30-10:30AM 1.0 CEU
F. "Skeletal pathology: Tissue analysis-based preclinical study"	10:30-11:30 AM
Michael Zuscik PhD	1.0 CEU
Lunch/ Awards& Raffle	11:30-1:00PM
G. "Human Papilloma Virus and Oropharyngeal Squamous Cell Carcinoma"	1:00-2:00PM
Ellen Giampoli MD	1.0 CEU
H. "Mitigating Contamination in the H&E Process	2:00-3:00PM
Angie Cahill MBA, HT (ASCP)	1.0 CEU
Coffee Break	3:00-3:30PM
I "Applying Best Practices for Lab Quality Assurance, Peer Review and Professional/Technical Practice Evaluations"	2 3:30-4:30PM
Phil Abrams Executive Vice President, AccuCore Group	



## Participating Vendors





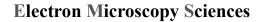
























Thank you for your support!



#### **NYSHS CALL FOR NOMINATIONS 2014:**

The 2014 NYSHS Elections are coming up soon. The Election Committee is now accepting nominations for the following positions:

- President
- Corresponding Secretary
- Membership Secretary

Three Members of the Board of Directors

The member elected to serve as President will act as the executive office of the Society by presiding over all Society meetings, and serve on all committees except for the Nominating Committee. These committees include but are not limited to the Awards Committee and the Education/Scientific Committee.

The Corresponding Secretary is responsible for taking the minutes at all meetings of the Society. This position also entails the maintenance of Society records, and Society correspondence including meeting notices.

As Membership Secretary, one is responsible for keeping current the list of members, collecting dues and issuing membership cards.

The Board of Directors as a whole is responsible for the formation of the policies of the Society. The seats on the Board of Directors are held by the officers (President, Vice President, Secretaries and Treasurer), as well as 5 additional elected members and the immediate past-President. There shall be at least two meetings of the board of Directors called by the president each calendar year for the purpose of transacting business of the Society, including the planning of the Annual Symposium.

To be nominated to run for a position, one must be a member of NYSHS for at least one year and currently in good standing. Before nominating a member, please be sure they are willing to serve the Society for a minimum of a 2 year term. If you would like to nominate someone, fill in the nomination form below. There will be additional nominations forms available at the registration table at the 2014 meeting in Canandaigua and on <a href="www.nyhisto.com">www.nyhisto.com</a> Forms can be left at the registration desk during the meeting or mailed to the address on the form. Forms MUST BE received no later than May 3, 2014.

Ballots for the election will be sent out in early June. Watch your mail and be sure to vote!!







### **NYSHS 2014 ELECTIONS**

The Nominations Chairperson is accepting nominations for:

President
Corresponding Secretary
Membership Secretary
Three Members of the Board of Directors

1	pressed a willingness to serve the society. If you would like to nominate someone, please fill in the nomination form below.
I	nominate
	for the NYSHS office of:
	He/She has been a member of NYSHS for at least one year and is currently in
	good standing. He/She has also expressed a willingness to serve the society.
	Nominator's Signature

## NOMINATIONS MUST BE RECEIVED NO LATER THAN MAY 3, 2014

Please return completed forms to:

REGISTRATION DESK at NYSHS Meeting/Canandaigua
 Scan and email to <u>Kathleen.caleri@roswellpark.org</u>
 Mail to K. Caleri, 57 Azalea Drive, West Seneca, NY 14224



#### "Keep this in your Site"

http://www.webpathology.com/

WebPathology is a free educational resource with high quality pathology images of benign and malignant neoplasms and related entities. It was launched in 2003 by Dr. Dharam Ramnani. It initially focused on urologic pathology and was subsequently expanded to include other organ systems. The site offers a visual survey of surgical pathology with emphasis on high-quality images. Each image is accompanied by a comment on pertinent clinical and pathologic features. WebPathology has become a valuable educational resource for pathology residents and trainees as well as practicing clinicians and allied health professionals around the world.

#### 2014 NYSHS Spring Word Search

O P Y A U O E J Z X R O C E P I G J D W NOAOUIBSKUDORCANNJXG HEAPQGCSAYNKCNTSIBOR KGGYIYIORTPFDAHTGHRV J V N I A L R A A I X E M I O R A O G S PFYTTBLMDDLULLVUMPYN ZLZECNIOWNPZZPOMIPKT L G L W O N A V M M A Q V M G E P O M D BIOSAFETYADNSOYNYAYK SLATELEKSZIWACVTNTEH PIHSROLOHCSGCIAZ X O Y R U T M G U S X N G L L T E W V N N P G Y N Y G B H O I Z A Y M I O M H J G F X S G M L B G K N U S K B O Z L Q U SSQQYFVERHQIKARNTMMI EJSFWHBOGTSACLGKPMBT L H Q Z D K W G P E W E C D Z D Q N Z Y ZFBONTZOLVKWJBVNYBUT B M O V E N T O R S O F A Z K A G M N W J O M N V J E C Y M R C P V Y V I F M H

ANALYSIS
ANTIGEN
BIOSAFETY
CANANDAIGUA
COMPLIANCE
CONTAMINATION
IMAGING
INSTRUMENTATION
NETWORKING
PAPILLOMA
PATHOLOGY
QUALITY
SCHOLARSHIPS
SKELETAL
VENDORS

Happy Searching ...

# NEW YORK STATE HISTOTECHNOLOGICAL SOCIETY MEMBERSHIP APPLICATION



PERSONAL INFORMATION:	MEMBERSHIP INFORMATION:
Name:	Type of Membership: (check one) ( ) New
Address:	( ) Previous (date previous membership) ( ) Student (College name)
City:	Instructor's signature
State:	National Information: (check one) ( ) Member of the National Society for Histotechnology
Zip Code:	( ) Non-Member ( ) Please send me an NSH application
E-mail:	Nature of Work: (check one)
Phone:Home	( ) Clinical
Phone:Work	( ) Research Education (highest level):( ) HT
Employer:	( ) MT ( ) HTL ( ) Other
	Referred by member:

Registration: (check one) Membership year runs from July 1 to June 30

() Education Annual Membership Fee (tax deductible): \$20.00

() Student Full Time Student Fee: \$7.00

Membership will expire June 30th,

Please send applications & check payable to NYSHS to:

Sarah Mack NYSHS Membership Secretary 8162 Quanz Rd Wayland, NY 14572

# New York State Histotechnological Society 2013-2014 Officers

President	Luis Chiriboga	NYU School of Medicine	litepath2000@yahoo.com
Vice President	Angela Fogg	Columbia Memorial Hospital	angelafogg@aol.com
Corresponding Secretary	Linda Chen	Weil Cornell Medical Center	kooki55@hotmail.com
Membership Sec- retary	Sarah Mack	University of Rochester Medical Center	nyshmemberships@yahoo.com Sarah_mack@urmc.rochester.edu
Treasurer	Michelle Fuller	University of Rochester Medical Center	michelle_fuller@urmc.rochester. edu
Past President	Mary Georger	University of Rochester Medical Center	mary.georger@rochester.edu
Director	Nathan Jentch		njblademaster@gmail.com
Director	David Marrocco		davidmarroco@gmail.com
Director	Sara Laviska		laviskas@nehealth.com
Director	Carrie Lindberg		carrieann916@aol.com
Director	Diana Scott	University of Rochester Medical Center	Diana_scott@urmc.rocester.edu
Director			
Student Representative	Dustin White	SUNY Cobleskill	whited298@cobleskill.edu





#### Word Search Solution:

 $\begin{smallmatrix} O & \textbf{\textit{P}} \end{smallmatrix} \texttt{Y} \hspace{0.1cm} \textbf{\textit{A}} \hspace{0.1cm} \texttt{U} \hspace{0.1cm} \texttt{O} \hspace{0.1cm} \texttt{E} \hspace{0.1cm} \texttt{J} \hspace{0.1cm} \texttt{Z} \hspace{0.1cm} \texttt{X} \hspace{0.1cm} \texttt{R} \hspace{0.1cm} \texttt{O} \hspace{0.1cm} \textbf{\textit{C}} \hspace{0.1cm} \textbf{\textit{E}} \hspace{0.1cm} \textbf{\textit{P}} \hspace{0.1cm} \textbf{\textit{I}} \hspace{0.1cm} \textbf{\textit{G}} \hspace{0.1cm} \texttt{J} \hspace{0.1cm} \texttt{D} \hspace{0.1cm} \texttt{W}$ NQAOUIBSKUDORCANNJXG H  $\boldsymbol{E}$  A  $\boldsymbol{P}$  Q  $\boldsymbol{G}$  C S A Y  $\boldsymbol{N}$  K C  $\boldsymbol{N}$   $\boldsymbol{T}$   $\boldsymbol{S}$   $\boldsymbol{I}$  B O R K G  $\boldsymbol{G}$  Y  $\boldsymbol{I}$  Y  $\boldsymbol{I}$  Q R  $\boldsymbol{T}$  P F D  $\boldsymbol{A}$   $\boldsymbol{H}$   $\boldsymbol{T}$   $\boldsymbol{G}$  H R V J V N I A L R A A I X E M L O R A Q G S  $\texttt{P} \; \texttt{F} \; \texttt{Y} \; \texttt{T} \; \texttt{\textbf{\textit{T}}} \; \texttt{\textbf{\textit{B}}} \; \texttt{\textbf{\textit{L}}} \; \texttt{\textbf{\textit{M}}} \; \texttt{\textbf{\textit{D}}} \; \texttt{\texttt{D}} \; \texttt{\texttt{L}} \; \texttt{\texttt{U}} \; \texttt{\textbf{\textit{L}}} \; \texttt{\textbf{\textit{L}}} \; \texttt{\textbf{\textit{U}}} \; \texttt{\textbf{\textit{M}}} \; \texttt{\texttt{P}} \; \texttt{\texttt{Y}} \; \texttt{\texttt{N}} \\$  $\hbox{\tt Z} \ \hbox{\tt L} \ \hbox{\tt Z} \ \hbox{\tt E} \ \hbox{\tt C} \ \hbox{\tt N} \ \hbox{\tt I} \ \hbox{\tt O} \ \hbox{\tt W} \ \textbf{\textit{N}} \ \hbox{\tt P} \ \hbox{\tt Z} \ \hbox{\tt Z} \ \textbf{\textrm{P}} \ \hbox{\tt O} \ \hbox{\tt M} \ \hbox{\tt I} \ \hbox{\tt P} \ \hbox{\tt K} \ \hbox{\tt T}$  $\texttt{L} \; \texttt{G} \; \texttt{L} \; \texttt{W} \; \texttt{O} \; \textbf{\textit{N}} \; \textbf{\textit{A}} \; \texttt{V} \; \textbf{\textit{M}} \; \texttt{M} \; \textbf{\textit{A}} \; \texttt{Q} \; \texttt{V} \; \textbf{\textit{M}} \; \textbf{\textit{G}} \; \textbf{\textit{E}} \; \texttt{P} \; \texttt{O} \; \texttt{M} \; \texttt{D}$ BIOSAFETYADNSOYNYAYK S  $\boldsymbol{L}$   $\boldsymbol{A}$   $\boldsymbol{T}$   $\boldsymbol{E}$   $\boldsymbol{L}$   $\boldsymbol{E}$   $\boldsymbol{K}$   $\boldsymbol{S}$  Z I W  $\boldsymbol{A}$   $\boldsymbol{C}$  V  $\boldsymbol{T}$   $\boldsymbol{N}$  T E H SPIHSROLOHCSGCIAZDNV X O Y R U T M G U S X N G L L T E W V N  $oldsymbol{N}$  P G Y N Y G B H O I Z  $oldsymbol{A}$   $oldsymbol{Y}$  M  $oldsymbol{I}$  O M H J G F X S G M L B G K N U S K B O Z L Q U S S Q Q Y F V E R H Q I K A R N T M M I EJSFWHB**O**GT**S**ACLGKPMBT L H Q Z D K W G P E W E C D Z D Q N Z Y Z F B Q N T Z Q L V K W J B V N Y B U T B M O  $\boldsymbol{V}$   $\boldsymbol{E}$   $\boldsymbol{N}$   $\boldsymbol{D}$   $\boldsymbol{O}$   $\boldsymbol{R}$   $\boldsymbol{S}$  Q F A Z K A G M N W J O M N V J E C Y M R C P V Y V I F M H

